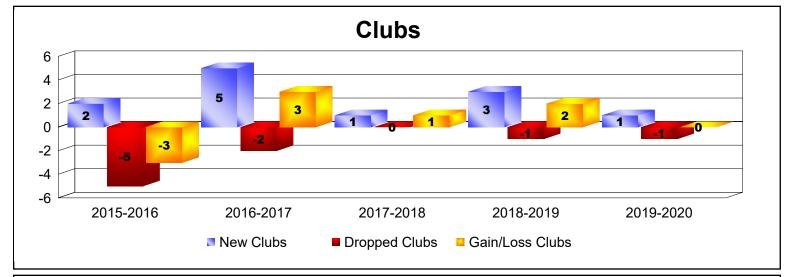
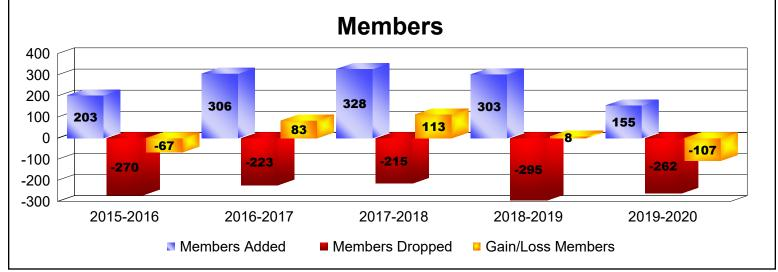
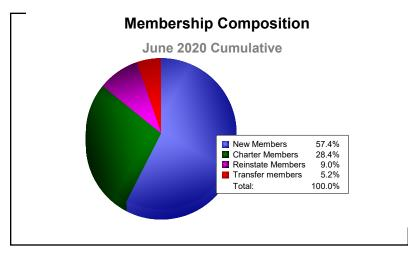
District LA 6

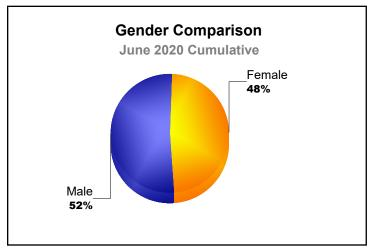
As of June 2020 Cumulative

Year	New Clubs	Dropped Clubs	Gain/ Loss Clubs	New Members	Charter Members	Reinstate Members	Transfer Members	Total Member Added	Total Members Dropped	Gain/ Loss Members
2015-2016	2	-5	-3	133	52	10	8	203	-270	-67
2016-2017	5	-2	3	165	118	21	2	306	-223	83
2017-2018	1	0	1	257	35	34	2	328	-215	113
2018-2019	3	-1	2	189	91	22	1	303	-295	8
2019-2020	1	-1	0	89	44	14	8	155	-262	-107
Average	2	-2	1	167	68	20	4	259	-253	6









MBR0065 Page 1 of 1 7/7/2020 3:39:01AM